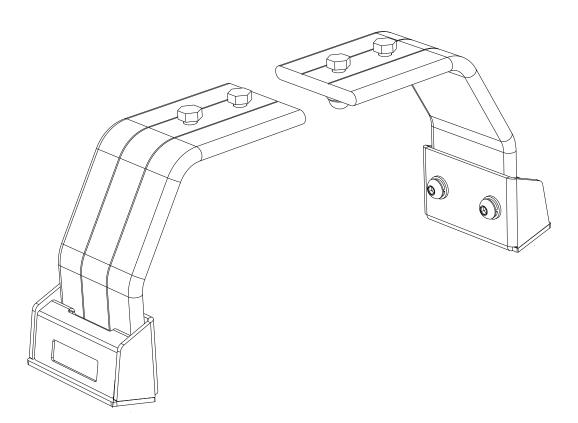


PICK-UP ROLL TOP LEG MOUNT / MOUNTAIN TOP



ENG





READ ME!

Thank you for purchasing a Front Runner Pick-Up Roll Top Leg Mount.

Before you start, take a moment to familiarize yourself with the Fitting Instructions and the components received.

Refer to Page 2 for a list of all the components, quantities and tools required.

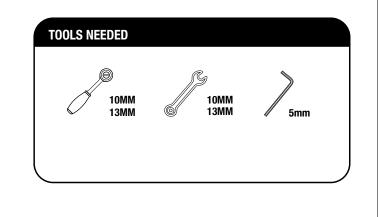
IMPORTANT WARNING! 🖄

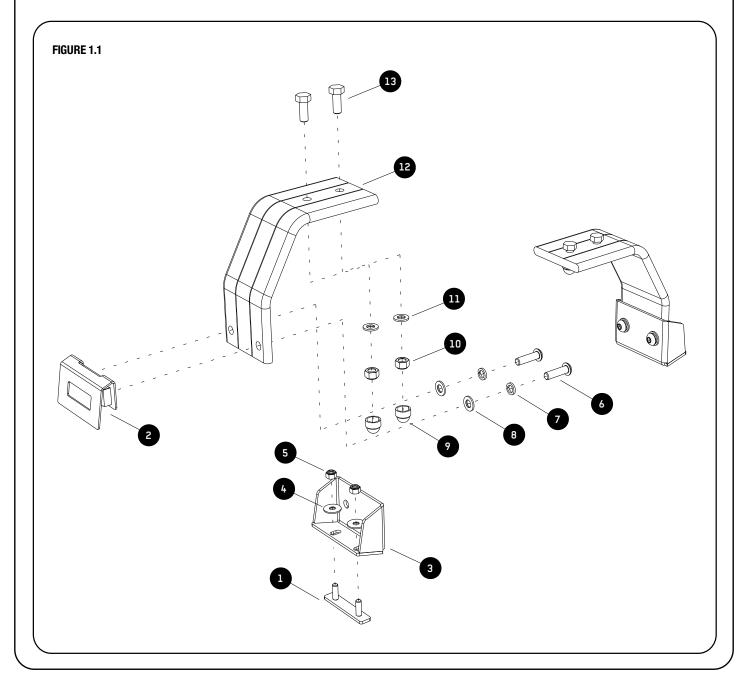
IT IS CRITICAL THAT ALL FRONT RUNNER PRODUCTS BE PROPERLY AND SECURELY ASSEMBLED AND ATTACHED TO YOUR VEHICLE. IMPROPER ATTACHMENT COULD RESULT IN AN AUTOMOBILE ACCIDENT, AND COULD CAUSE SERIOUS BODILY INJURY OR DEATH. YOU ARE RESPONSIBLE FOR ASSEMBLING AND SECURING ALL FRONT RUNNER PRODUCTS TO YOUR VEHICLE. CHECKING THE ATTACHMENTS PRIOR TO USE, AND PERIODICALLY INSPECTING THE PRODUCTS FOR ADJUSTMENT, WEAR AND DAMAGE. THEREFORE YOU MUST READ AND UNDERSTAND ALL OF THE INSTRUCTIONS AND PRECAUTIONS SUPPLIED WITH YOUR FRONT RUNNER PRODUCT PRIOR TO INSTALLATION OR USE. IF YOU DO NOT UNDERSTAND ALL OF THE INSTRUCTIONS AND CAUTIONS, OR IF YOU HAVE NO MECHANICAL EXPERIENCE AND ARE NOT THOROUGHLY FAMILIAR WITH THE INSTALLATION PROCEDURES, YOU SHOULD HAVE THE PRODUCT INSTALLED BY A PROFESSIONAL INSTALLER OR OTHER QUALIFIED PERSONNEL.

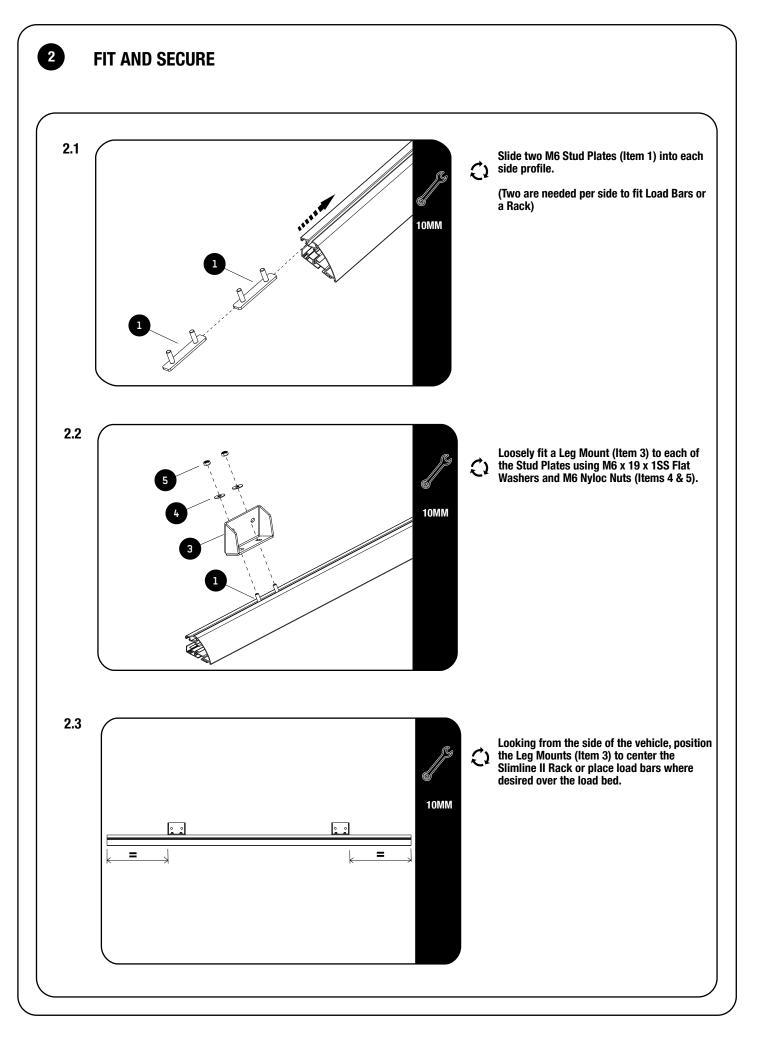
GET ORGANIZED

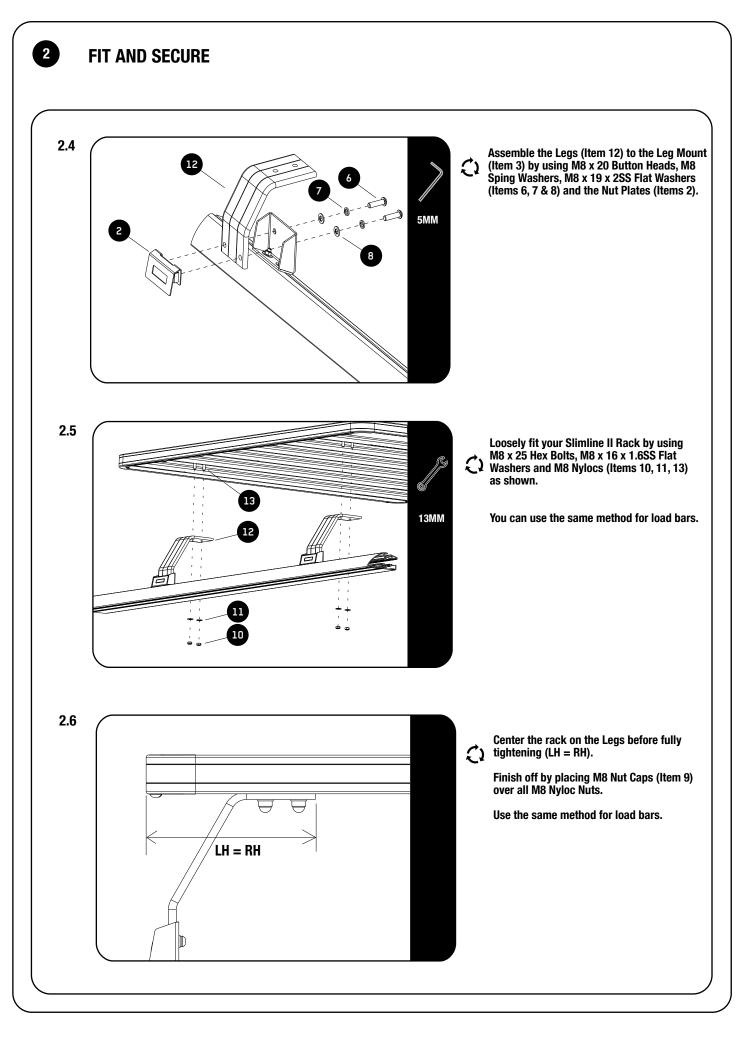
1

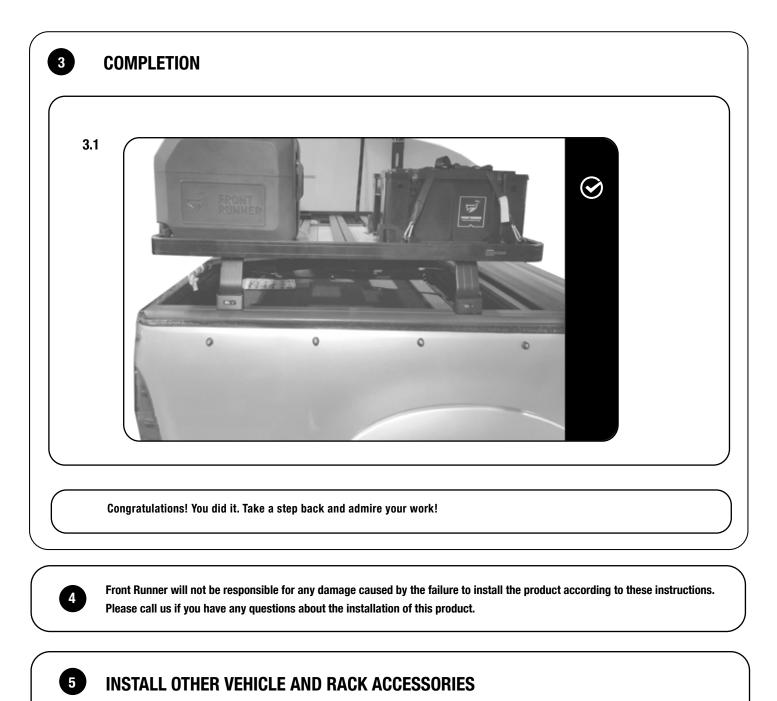
(IN THE BOX		
	1	2 X	M6 Stud Plate
	2	2 X	Nut Plate
	3	2 X	Leg Mount
	4	4 X	M6 x 19 x 1SS Flat Washer
	5	4 X	M6 Nyloc Nut
	6	4 X	M8 x 30 Button Head
	7	4 X	M8 Spring Washer
	8	4 X	M8 x 19 x 2SS Flat Washer
	9	4 X	M8 Nut Cap
	10	4 X	M8 Nyloc Nut
	11	4 X	M8 x 16 x 1.6SS Flat Washer
	12	2 X	Leg
	13	4 X	M8 x 25 Hex Bolt











Now's the time to visit your favorite Front Runner Dealer in person or Online.

Be sure to tag us. We love to see our gear in action! #FrontRunnerOutfitters #BornToRoam

Share your adventures on: **D f y o**